

ELECTRO MAGNETIC BUZZER

Acoustic Product Specification

Product Number: ST-03BHT



Release | Revision: A/2022

CONTENTS

This document contains the technical specifications for the electromagnetic buzzer.

Page 1

Specifications

Dimensions

Page 2

Reliability Test

Page 3

Electrical And Acoustical Measuring Condition

Typical Frequency Response Curve

Page 4

Surface Mounting Condition

Page 5

Packing

Item	Unit	Specifications
Rated Voltage	Vo-p	3.6
Operating Voltage	Vo-p	2.5 ~ 4.5
Rated Current	mA	Max. 100 at 2.731KHz 50% duty cycle, square wave, 3.6Vo-p
Sound Output	dB	Min. 85 at 2.731KHz 50% duty cycle, square wave, 3.6Vo-p
Coil Resistance	Ω	16±3

2731

-20 **~** +70

-30 **~** +80

Black LCP

Approx. 0.6

 $8.5 \times 8.5 \times H3.0$

Hz

 $^{\circ}C$

 $^{\circ}C$

mm

gram

Specifications

Terminal	SMD

Environmental Protection RoHS 2.0

Measuring Condition:

Temperature: 5~35°C Humidity: 45%~85%R.H Atmospheric Pressure: 860~1060hPa

Dimensions

Unit: mm

Resonant Frequency

Operating Temperature

Storage Temperature

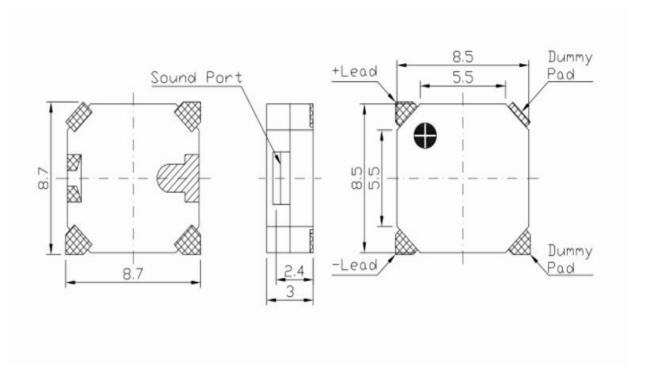
Dimensions

Net Weight

Regulation

Housing Material

Tolerance: ±0.3mm, except where specified



Housing Material: Black LCP **Leading Pin:** Tin Plated Brass



soberton inc.

ELECTRO MAGNETIC BUZZER

Acoustic Product Specification

Product Number: ST-03BHT



Release | Revision: A/2022

CONTENTS

This document contains the technical specifications for the electromagnetic buzzer.

Page 1

Specifications

Dimensions

Page 2

Reliability Test

Page 3

Electrical And Acoustical Measuring Condition

Typical Frequency Response Curve

Page 4

Surface Mounting Condition

Page 5

Packing

Reliability Test

After any of the following tests the part shall meet specifications without any degradation in appearance and performance, except SPL. SPL shall meet the specifications and shall not deviate more than -10dB from the initial value.

Standard Temperature Life Test

The part shall be subjected to 96 hours at 25±10°C.

Input rated voltage: 3.6 Vo-p

Resonant frequency: 2731Hz, 50% duty cycle, square wave.

High Temperature Test

The part shall be capable of withstanding a storage temperature of $+80^{\circ}$ C for 96 hours.

Low Temperature Test

The part shall be capable of withstanding a storage temperature of -30°C for 96 hours.

Humidity Test

Temperature +40°C±3°C

Relative Humidity 90% ~ 95%

Duration 48 hours and exposure to room temperature for 6 hours

Temperature Shock Test

Per cycle

70°C/1 hour → 25°C/3 hours → -30°C/1 hour → 25°C/3 hours

Total cycle 10 cycles

Drop Test

Standard Packaging from 1.2m

Drop on hardwood or a board of 5cm thick, three sides, six plain.

Vibration Test

Vibration 1000 cycles/min.

Amplitude 1.5mm

Duration 1 hour in each 3 axes

Note

Please make sure that any foreign materials (e.g. magnetic powder, washing solvent, flux, corrosive gas) do not enter this product in your production processes. Contamination may result in a loss of some or all audio output.



ELECTRO MAGNETIC BUZZER

Acoustic Product Specification

Product Number: ST-03BHT



Release | Revision: A/2022

CONTENTS

This document contains the technical specifications for the electromagnetic buzzer.

Page 1

Specifications

Dimensions

Page 2

Reliability Test

Page 3

Electrical And Acoustical Measuring Condition

Typical Frequency Response Curve

Page 4

Surface Mounting Condition

Page 5

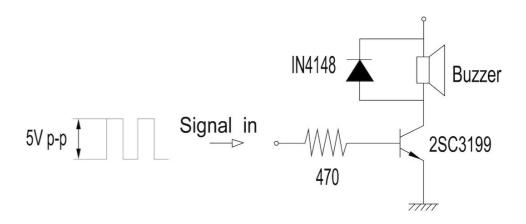
Packing

Electrical And Acoustical Measuring Condition

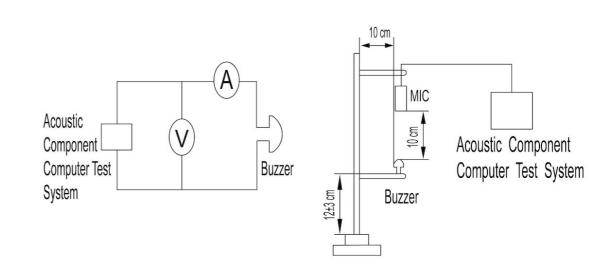
Recommended Driving Circuit

Resonant frequency, 50% duty cycle, square wave.

Signal amplitude should be large enough to saturate the transistor.

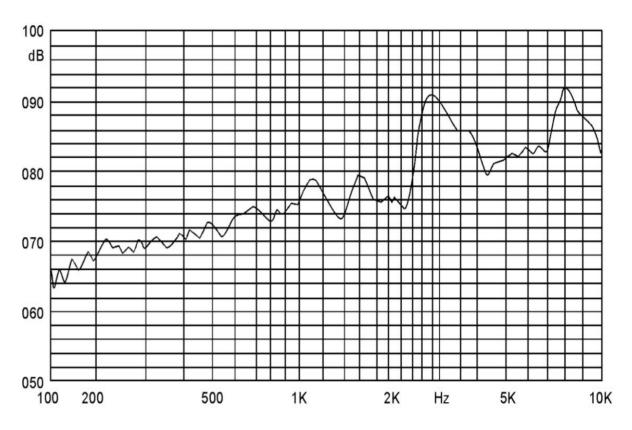


Recommended Setting



Typical Frequency Response Curve

3.6Vo-p, 50% duty cycle, square wave, 10cm





ELECTRO MAGNETIC BUZZER

Acoustic Product Specification

Product Number: ST-03BHT



Release | Revision: A/2022

CONTENTS

This document contains the technical specifications for the electromagnetic buzzer.

Page 1

Specifications

Dimensions

Page 2

Reliability Test

Page 3

Electrical And Acoustical Measuring Condition

Typical Frequency Response Curve

Page 4

Surface Mounting Condition

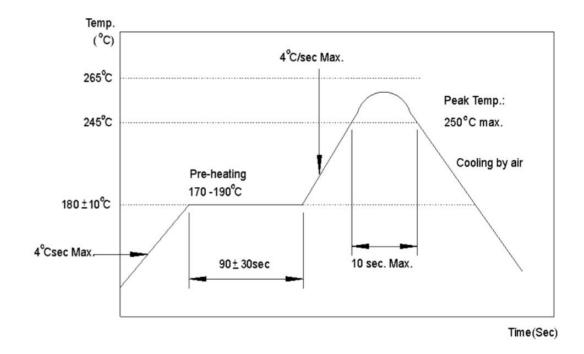
Page 5

Packing

Surface Mounting Condition

Reflow Soldering

Recommended reflow soldering condition is as follows.



Note:

- 1. In automated mounting of the SMD sound transducers on PCB, any bending, expanding or pulling forces, or shocks against the SMD sound transducers should be kept to a minimum to prevent electrical failures and mechanical damage to the devices.
- 2. In the reflow soldering, soldering temperatures that are above specification and extreme gradients such as rapid heating or cooling may cause electrical failures and mechanical damage to the devices.



soberton inc.

ELECTRO MAGNETIC BUZZER

Acoustic Product Specification

Product Number: ST-03BHT



Release | Revision: A/2022

CONTENTS

This document contains the technical specifications for the electromagnetic buzzer.

Page 1

Specifications

Dimensions

Page 2

Reliability Test

Page 3

Electrical And Acoustical Measuring Condition

Typical Frequency Response Curve

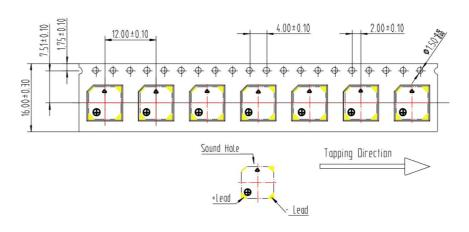
Page 4

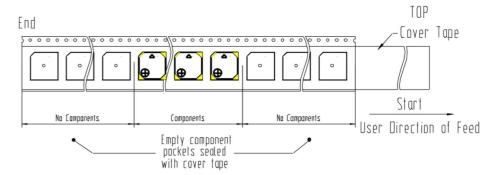
Surface Mounting Condition

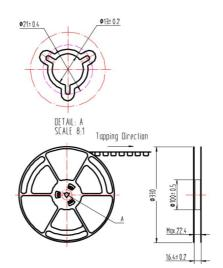
Page 5

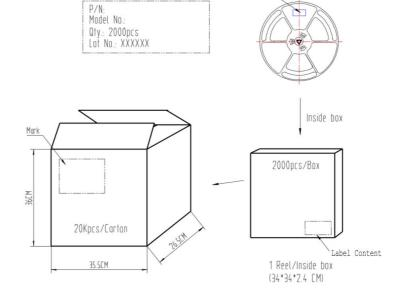
Packing

Packing









Packing Order:

1. Per Reel: 2,000pcs
2. Per Carton: 10 Reels
3. Per Carton: 20,000pcs
4. Carton Size: 35.5x26.5x36cm

Label