posifa

PMF6000 Series

MASS AIR FLOW SENSOR

131 E. Brokaw Road | San Jose CA 95112 | +1 (408) 392-0989 | info@posifatech.com | www.posifatech.com

DESCRIPTION

PMF6000 was developed specifically for use in bypass assemblies by customers wishing to design their own flow body and restrictor element. By utilizing the linearized factory calibration from Posifa customers can create master calibration curves specific to their custom bypass design with minimal additional corrections in the production process. The compact packaging protects the flow die inside and provides a standardized package for manifold mounting.

PMF6000 features Posifa's third-generation thermal flow die, benefiting from the latest innovations in microfabrication. The sensor die uses a pair of thermopiles to detect changes in temperature gradient caused by mass flow, delivering excellent signal-to-noise, and repeatability. The "solid state" thermal isolation structure on the sensor die eliminates the need for surface cavity or fragile membrane used in competing technologies, making the sensor resistant to clogging and pressure shock.

The PMF6000 series includes the analog output PMF6000V and the digital I²C output PMF6000D.

APPLICATIONS

- Oxygen concentrators
- Nebulizers
- CPAP equipment
- Leak detection
- Spectroscopy
- Mass flow controller
- Fuel cell control
- Environmental monitoring



FEATURES

- Unsurpassed performance in a robust and cost effective package
- "Solid state" sensing core (no surface cavity or fragile membrane) resistant to clogging and pressure shock
- Highly accurate (4% reading typ.)
- Fast response time (5 ms typ.)
- Linear output and temperature compensation
- Long-term stability with minimal null drift

MAXIMUM RATINGS

- Operating Temperature: -25 to 85 °C
- Calibrated Temperature Range: 0 to 50 °C
- Storage Temperature: -40 to 90 °C
- Humidity: 0 to 100% RH, non-condensing
- Operating Pressure 25 psi



PMF6000 Series

MASS AIR FLOW SENSOR

131 E. Brokaw Road | San Jose CA 95112 | +1 (408) 392-0989 | info@posifatech.com | www.posifatech.com

SPECIFICATIONS

Test Condition	s: Vin=10±0	.01VDC, Ta=2	25°C. Relati	ve Humidit	y: 40% <rh<60%< th=""></rh<60%<>
SPECIFICATIONS	MIN	ТҮР	MAX	UNIT	CONDITIONS
PMF6102	0		1000	sccm ¹	
PMF6106	0		6000	sccm	
Output Voltage (V) ²		1 to 5		VDC	
Null Voltage (V)	0.95	1	1.05	VDC	
Output Count (D)	256 to 16124			Count	
Null Count (D)	156		356	Count	
Null Drift			0.2	% F.S.	Per year
Repeatability		0.1		% F.S.	
Accuracy ³		1%		F.S.	0 to 25% F.S.
		4%		Reading	25 to 100% F.S.
Resolution (D)		14		Bit	
Response Time ⁴		5		mSec	
Supply Voltage (V)	6	10	16	Vdc	
Supply Voltage (D)	4.75		16	Vdc	10V recommended for best performance
Current	22		23	mA	
Wetted Materials	Silic	on carbide, ep	oxy, PPS, FF	R4, and silico	one as static seal

SLM: standard liter per minute. Standard conditions: 0 °C and 1 atmosphere. 1.

2. V refers to the analog version of PMF2000, and D refers to the digital I2C version.

Maximum deviation in output from nominal over the entire calibrated flow range and temperature range. Errors include offset, full scale span, 3. linearity, flow hysteresis, repeatability and temperature effects over the compensated temperature range.

4.

10% to 90% rise time of the flow sensor to electrically respond to any mass flow change. May be affected by the pneumatic interface.



PMF6000 Series

MASS AIR FLOW SENSOR

131 E. Brokaw Road | San Jose CA 95112 | +1 (408) 392-0989 | info@posifatech.com | www.posifatech.com

OUTPUT DESCRIPTION

For PMF6000V

Flow Rate = $[(Vout - 1 V) / 4 V] \times Full Scale Flow Rate$ For example, for PMF6102V full scale flow rate is 1000 sccm. When Vout reads 3 V, the Flow Rate is: $[(3 V - 1 V)/4V \times 1000 \text{ sccm}] = 500 \text{ sccm}$

For PMF6000D*

Flow Rate = [(Count - 256) / 15868] x Full Scale Flow Rate

For example, for PMF6102D full scale rate is 1000 sccm. When digital output reads 10000, the Flow Rate is:

[(10000 - 256)/15868 x 1000 sccm] = 614 sccm

*Contact Posifa for I²C communication app note

posifa

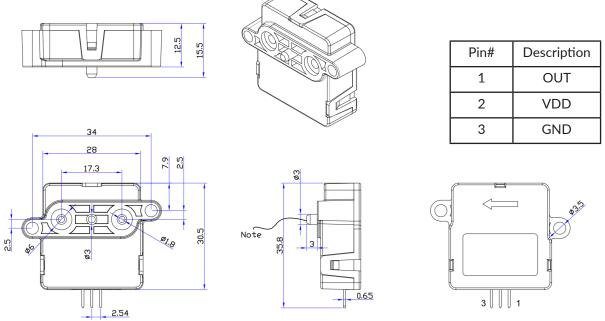
PMF6000 Series

MASS AIR FLOW SENSOR

131 E. Brokaw Road | San Jose CA 95112 | +1 (408) 392-0989 | info@posifatech.com | www.posifatech.com

PACKAGE DIMENSIONS

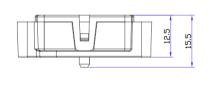
PMF6000V



Note: The positioning hole on the manifold that receives the post shall have a diameter between 3.2 and 3.3mm, and a depth greater than 3.3mm. Contact Posifa for sensor CAD model.

PMF6000D

5.5



7.9 2.5

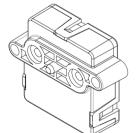
ØI.8

34 28

17.3

ŝ

2.54



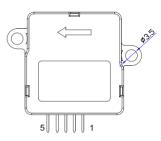
ĝ

0.65

Note

35,8

Pin#	Description		
1	NULL		
2	VDD		
3	GND		
4	SDA		
5	SCL		





PMF6000 Series

MASS AIR FLOW SENSOR

131 E. Brokaw Road | San Jose CA 95112 | +1 (408) 392-0989 | info@posifatech.com | www.posifatech.com

ORDERING INFORMATION

PART NUMBER	SPECIFICATIONS
PMF6102V	1000 sccm, 1 to 5 V, Linear
PMF6106V	6000 sccm, 1 to 5 V, Linear

Order I²C Digital Output models by specifying "D" instead of "V" in part numbers above.

Please contact Posifa to place an order.

CUSTOMIZATION OPTIONS

If the standard product described in this datasheet does not completely meet your needs, please contact Posifa Technologies to discuss other options. Help us understand your application and sensor requirements and we can work together to find the best overall solution.